

Grizzly Shoebox

Pole Top Area Light









Description

Use this high efficiency shoebox area light in a variety of applications including parking lots, roadways, buildings and much more.

Features

- IP65 water and dust resistance
- Anti-corrosion die cast housing
- SMD 3030 140 LPW LEDs
- Wide operating temperature range
- Built-in photocell for auto on/off
- Efficient lens design
- DLC Premium listed

Specifications	240w	320w
Watts	240w	320w
Voltage	100-277 VAC	
Kelvin	3000/4000/5000/5700	
Efficacy	140 LPW	
Lumens	33600 LM	44800 LM
CRI	80	
Operating Temp	-40°C to 45°C	
Beam Distribution	Type II, Type III, Type V	
Mounting	Slip Fitter, Round & Square, Trunnion	
Controls	Photocell	
Lifespan	50,000 hrs	
Surge Protection	6KV	











Technical Specifications and Certifications Provided by the Manufacturer





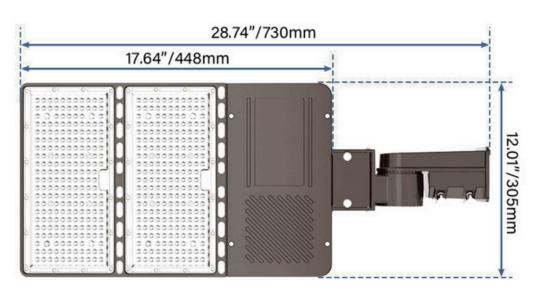




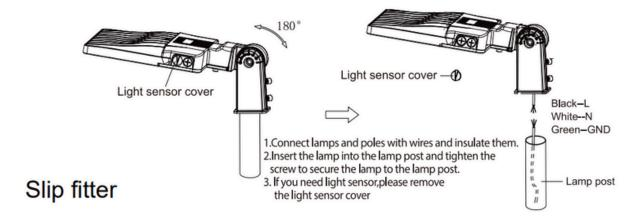
240W

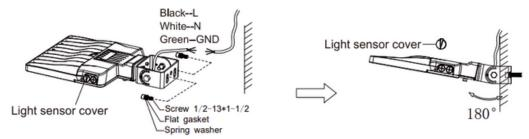
320W











Trunnion

- 1.Connect the input line of the lamps and lanterns with the mains and do a good job of insulation treatment. 2.Attach the lamp to the wall and tighten the screws.
- If you need light sensor, please remove the light sensor cover

